
ABC Mystery

- 1. Draw lines from dot to dot to make a picture. Start with the dot next to letter A and then go to the rest of the letters in the order of the alphabet.
- \supset 2. Think the names of the letters as you get to each letter.

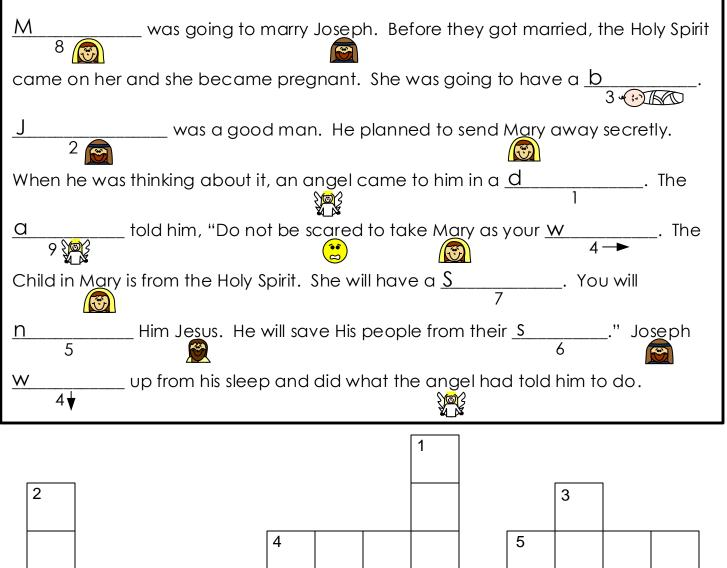
类 3. Color.

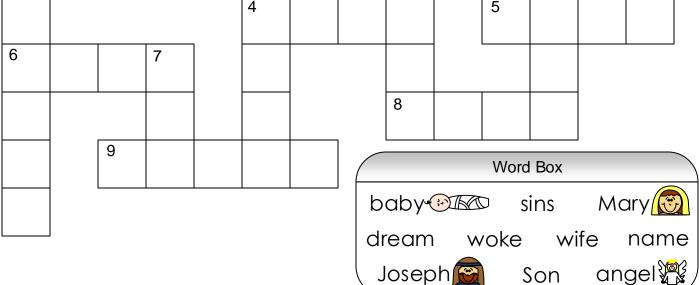
4. Label the parts of the picture. Use the words in the word bank.



CRISS-CROSS WORDS

Use what you know about the story to complete the sentences. Use the word box for clues. The first letter is in the blank to help you. Then use the words you wrote to do the puzzle. Match the numbers to know where to put each word.





©Education Inspired www.EduationInspired.com

Matthew 1:18-21, 24